

Implementing a Comprehensive Approach to Suicide Prevention

Bonnie Lipton, MPH

Prevention Specialist, Suicide Prevention Resource Center

March 19, 2018 Garrett Lee Smith Suicide Prevention Grantee Meeting









The Suicide Prevention Resource Center at EDC is supported by a grant from the U.S. Department of Health and Human Services (HHS), Substance Abuse and Mental Health Services Administration (SAMHSA), Center for Mental Health Services (CMHS), under Grant No. 5U79SM062297.

The views, opinions, and content expressed in this product do not necessarily reflect the views, opinions, or policies of CMHS, SAMHSA, or HHS.

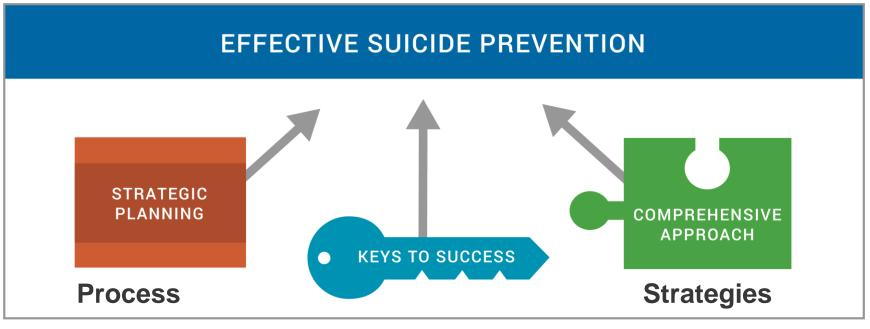


9:00-10:15 Implementing the Comprehensive Approach

10:15-10:30 Break

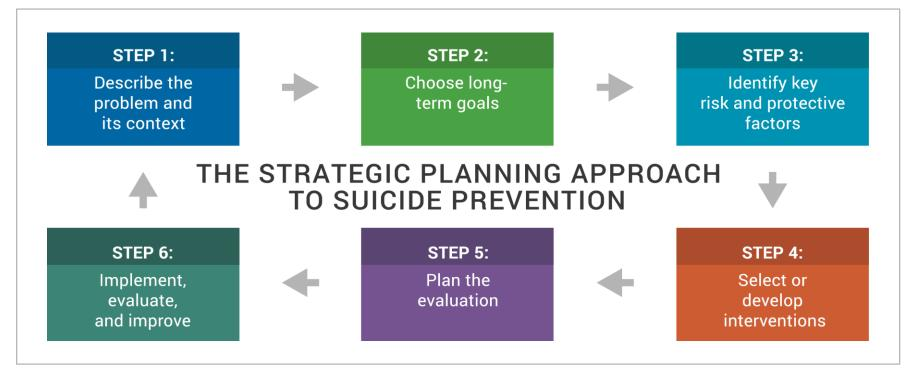
10:30-12:00 Campus Roundtable Discussion: Comprehensive Approach to Suicide Prevention

Effective Prevention



Guiding Principles

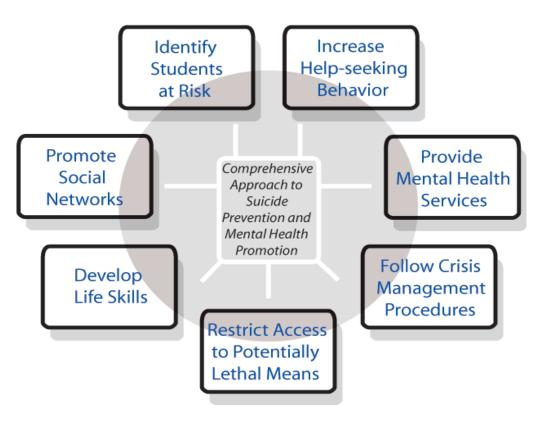
Effective Prevention: Strategic Planning



Effective Prevention: Keys to Success

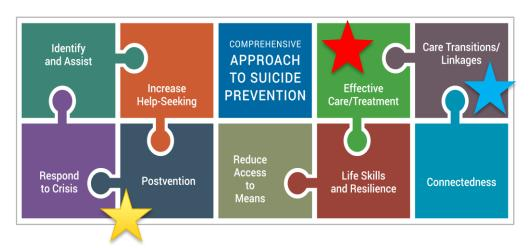


The Jed Foundation/SPRC Comprehensive Approach



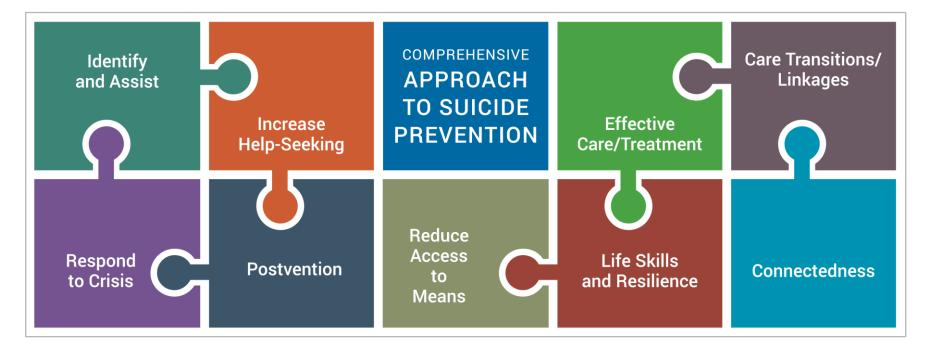
A Comprehensive Approach to Suicide Prevention





www.sprc.org

A Comprehensive Approach to Suicide Prevention



Component	Examples
Identify and Assist Persons at Risk	 Hold gatekeeper trainings for staff, faculty, and students Implement routine screenings on suicide risk at Health Services
Increase Help-Seeking	 Conduct research on students' views about seeking help for mental health reasons Make mental health services more accessible and culturally appropriate

10

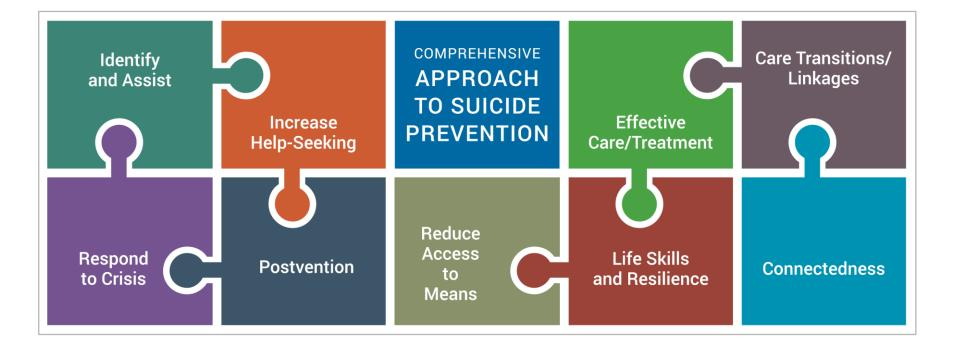
Component	Examples
Ensure Access to Effective Care and Treatment	 Train primary care & mental health providers on how to assess/manage suicidal patients Develop relationships with community mental health providers/local hospitals for referrals
Support Safe Care Transitions and Create Organizational Linkages	 Establish "warm handoff" procedures when referring students to other providers Develop MOUs with local hospitals so you're notified when students are admitted for mental health reasons

Component	Examples
Respond Effectively to Individuals in Crisis	 Create a detailed crisis protocol plan for your campus; disseminate it to all faculty/staff Incorporate triage system for counseling services to help students are in crisis
Provide for Immediate and Long-Term Postvention	 Develop postvention protocols establishing clear guidelines for handling student deaths by suicide Build relationships with news media to encourage safe reporting after a suicide death

Component	Examples
Enhance Life Skills and Resilience	 Offer support groups for students experiencing stress (coming out group for LGBTQ students) Identify common stressors affecting students (financial problems, relationship issues)
Promote Social Connectedness and Support	 Create peer education/buddy programs for student groups (1st generation, international students) Build a "bystander support" culture that encourages students to reach out to peers in need

Component	Examples
Reduce Access to Means of Suicide	 Establish a prescription drug drop box on your campus for unused medications Train health providers on lethal means counseling (online course "Counseling on Access to Lethal Means (CALM) <u>https://training.sprc.org</u>)

A Comprehensive Approach to Suicide Prevention



Comprehensive Approach to Suicide Prevention

Where would you put *Hold Gatekeeper Trainings* in the Comprehensive Approach Model?



17

Comprehensive Approach to Suicide Prevention

Where would you put *Establish MOUs with Local Providers/Hospitals* in the Comprehensive Approach Model?





Thank you!

Bonnie Lipton blipton@edc.org

EDC Headquarters 43 Foundry Avenue Waltham, MA 02453

EDC Washington DC 1025 Thomas Jefferson Street, NW Suite 700 Washington, DC 20007

edc.org





