Suicide Prevention Resource Center

Welcome to "Treating Suicidal Patients During COVID-19: Best Practices and Telehealth"

This webinar and audio will begin at 1pm EST.

While you are waiting, please introduce yourself via chat by typing your:

- Name
- Organization
- City/State





Technical Tips

- ✓ Audio is being provided over your speakers.
- ✓ If you do not have speakers dial 877-259-3257. Lines will be muted for the duration of the webinar.
- Please type any questions, comments or tech issues into the chat box located on the left.
- ✓ Click 🔢 on the upper right to make the presentation **larger**.
- ✓ Click ➡ again to return to **normal** view.
- ✓ The recording and slides will be made available after the presentation.



Treating Suicidal Patients During COVID-19: Best Practices and Telehealth

April 14, 2020









Funding and Disclaimer





The Suicide Prevention Resource Center at EDC is supported by a grant from the U.S. Department of Health and Human Services (HHS), Substance Abuse and Mental Health Services Administration (SAMHSA), Center for Mental Health Services (CMHS), under Grant No. 5U79SM062297.

The views, opinions, and content expressed in this product do not necessarily reflect the views, opinions, or policies of CMHS, SAMHSA, or HHS.

Moderator: Julie Goldstein Grumet



Julie Goldstein Grumet, PhD

Director, Zero Suicide Institute Director, Health and Behavioral Health Initiatives, Suicide Prevention Resource Center Education Development Center

Learning Objectives

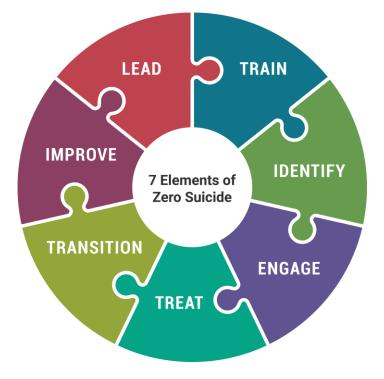
- Describe the use of three best practices in caring for individuals at risk for suicide that can be delivered easily and effectively via telehealth.
- Educate participants on how to start using these practices in treatment.
- Provide resources that can be shared with individuals at risk for suicide immediately.

Overview

- Delivering safe and effective suicide care remains critical right now and is possible.
- With social isolation in place, telehealth is a new care environment for many clinicians and individuals at risk for suicide.
- Telehealth can be as effective as face-to-face care.
- Online skills-building resources to support clinicians and individuals at risk for suicide exist, are accessible, and are effective.
- System-wide focus on suicide prevention will help support the continued delivery evidence-based care.

Zero Suicide

- Is an aspirational goal
- Started in behavioral health—that's the core
- Aims to keep people alive so they can experience recovery
- Focuses on error reduction and safety in health
- Is a systems approach to care



Zero Suicide Toolkit www.zerosuicide.com

The Zero Suicide Toolkit offers free and publicly available tools, strategies, and resources, plus link and information to:

- Get key implementation steps and research information
- Explore tools, readings, webinars, and other public resources
- Access templates from implementors across the country
- Connect with national implementors on the Zero Suicide Email List





Presenter: Dr. Barbara Stanley



Barbara Stanley, PhD

Director, Suicide Prevention: Training, Implementation and Evaluation Program, New York State Psychiatric Institute; Professor of Medical Psychology, Columbia University

Introduction

- The COVID-19 pandemic necessitates social distancing and isolation.
- Telehealth has become an important vehicle for the provision of health care.
- This extends to the provision of mental health services.
- While telehealth for psychotherapy has expanded in recent years, individuals who are suicidal are usually excluded from telehealth services.
- Current conditions demand finding ways to safely work with suicidal clients using telehealth.

Telehealth with Suicidal Clients

- Treating individuals at risk for suicide is anxiety producing under the best of circumstances.
- Using telehealth with suicidal individuals present unique challenges.
- People who have been suicidal before could have a spike in suicidal risk under the current circumstances.
- The purpose of this presentation is to provide pragmatic guidance for evaluating and managing suicide risk via telehealth.

Overview of Suicide Prevention Approaches Adapted for Telehealth and COVID-19

- Basic guidelines for initiating remote contact with an at-risk individual
- Adaptations for conducting remote screening and risk assessment
- Remote clinical management of suicidal individuals
- Safety planning adaptations for COVID-19
- Use of ongoing check-ins and follow-up to avert ED visits and hospitalization
- Documentation
- Support for yourself

Initiating contact when your client may be suicidal: *Basic guidelines*

- Request the person's location (address, apartment number) at the start of the session in case you need to contact emergency services.
- Request or make sure you have emergency contact information.
- Develop a contact plan should the call/video session be interrupted.
- Assess **client discomfort** in discussing suicidal feelings.
- Secure the client's privacy during the telehealth session as much as possible.
- Prior to contact, develop a plan for how to stay on the phone with the client while arranging emergency rescue, if needed.

Adaptations for Suicide Risk Assessment

- In addition to standard risk assessment, assess for the emotional impact of the pandemic on suicide risk.
- Possible COVID-related risk factors: social isolation; social conflict in sheltering together; financial concerns; worry about health or vulnerability in self, close others; decreased social support; increased anxiety and fear; disruption of routines and support.
- Inquire about increased access to lethal means (particularly stockpiles of medications, especially acetaminophen (Tylenol) and psychotropic medications).

Adaptations for Clinical Management

- Given the strain on hospitals and EDs and the importance of remaining home for health reasons, identifying ways of staying safe short of going to the ED is critical.
- Make provisions for increased clinical contact (even brief check-ins) until risk deescalates; remember risk fluctuates.
- Provide crisis hotline (1-800-273-8255) and crisis text (Text "Got5 to 741741) information.
- Identify individuals in the client's current environment to monitor the client's suicidal thoughts and behaviors in-person or remotely; seek permission and have direct contact with those individuals.
- Develop a safety plan to help clients manage suicide risk on their own.
- **Collaborate** to identify additional alternatives to manage risk.

In case of unmanageable imminent risk...

- If risk becomes imminent and cannot be managed remotely or with local supports, arrange for client to go to the nearest ED or call 911.
- If risk is imminent, stay on the phone if possible until the client is in the care of a professional or supportive other person who will accompany them to the hospital.

Adaptations to Safety Planning

- The remote safety planning process is similar to conducting it in person.
- Assess whether client has previously completed a safety plan and ask them to obtain it, if possible, for review.
- Otherwise, let client know that you want to develop a safety plan with them to help maintain their safety, and that it will take about 30 minutes to do.
- Emphasize that having a safety plan is particularly important now as a way to stay safe without going to the ED or a medical facility. Remind clients that hospitals have limited resources to care for them at this point and that managing at home is safer for them.

Safety Planning Intervention Form can be used

- Arrange a way for the client to get a copy of the plan.
 - Clients can write responses as you work together
 - Clinician can write responses, take a picture or scan, and e-mail or text to the client

	SAFETY PLA	N
tep 1: Wa	rning signs:	
1.		
2.		
3.		
	rnal coping strategies - Things I can do t	o take my mind off my problems
	ntacting another person:	
1.		
2.		
3.		
tep 3: Pec	pple and social settings that provide distr Name	
1. 2.	Name	
2. 3.		
3. 4.	Place	
	Place	
1.	Name	Phone
2.	Name	
3.		Phone
÷.	fessionals or agencies I can contact durin	
1.	Clinician Name	•
	Clinician Pager or Emergency Contact #_	
2.	Clinician Name	
	Clinician Pager or Emergency Contact #	
3.	Suicide Prevention Lifeline: 1-800-273-TALK (8255)	
4.	Local Emergency Service	
	Emergency Services Address	
	Emergency Services Phone	
laking the	environment safe:	
1.		
2.		
	Adapted from Stanley, B. & Brown, G.K. (201 intervention to mitigate suicide risk. Cognitive	

FEELINGS THERMOMETER

Safety Planning Adaptations: First Identify Warning Signs

- Identify warnings signs that a crisis is developing and the safety plan needs to be used.
- Any new warning signs associated with COVID-19?
 - Examples: extreme fear of illness, coping with illness in self or others, social isolation, loneliness, family conflict
- To help determine if things are getting out of control, have client take an emotional temperature
 - On a scale of 1 to 10, where 1 is completely calm and 10 is the most distressed you can imagine, how angry, anxious, or frustrated are you?
 - It's easier to "bring the temperature down" when it's not high. Ask, Can you
 identify when your temperature starts to enter the "yellow zone"? Can you
 do something to make yourself feel better to keep yourself from seeing "red"?
- If you start feeling your emotions getting out of control, it's time to act!



Identify Coping Strategies That Can Be Done Alone

- Identify internal coping skills that can distract from suicidal thoughts and de-escalate crises, taking into account limited access to resources.
- Make sure internal coping strategies do not increase suicidal risk (such as watching news or browsing social media).
- Examples:
 - Take a time out
 - Use mindfulness apps; deep breathing
 - Do an activity that will change your physical state
 - Use distracting activities: knitting, video games, engaging television (limit exposure to news and some social media)
 - Self-soothing. Do something nice for yourself!
 - Contribute virtually

Identify Social Contacts that Can Help Distract from a Suicidal Crisis

- Social distraction options have been limited by social distancing.
- Focus on virtual activities:
 - Virtual travel tours, opera, theater performances, concerts, museums, or zoos
 - Virtual "meet-up" programs, like online painting, cooking, or karaoke
 - Virtual hang-outs with friends via Skype/FaceTime/Zoom to watch movies or play board games
 - Interactive online games or forums
- Focus on current social environment (i.e., who the client lives with).

Engage Social Support to Distract and Reduce Risk

Brainstorm ideas for virtual meeting spaces:

Alcoholics Anonymous (<u>https://www.aa.org</u>)

AA Online Intergroup (<u>www.aa-intergroup.org</u>)

Narcotics Anonymous (<u>www.na.org</u>)

Online house of worship services

Supportive chat groups

Identify public places where social distancing is practiced:

Parks, Hiking trails

Grocery store or pharmacy (if practicing social distancing)

Identify Social Supports Who Can Help Handle a Suicidal Crisis

Determine who is currently available to help the client (in-person or remotely).

- Determine together with the client who is the best source of support and who the client feels comfortable turning to.
- Seek permission to contact and initiate contact with one or two key people who will provide support to make sure they are willing to do so and have some tips on how to help the client.
- Be specific when listing adaptive options. When client suggests an option ask if this is likely to make them less upset or more distressed. If more distressed, find something else.
- Discuss sharing the plan with others.

Identify Emergency Contacts

- Explore virtual meeting services with current health care professionals such as therapist or psychiatrist.
- Provide the National Suicide Prevention Lifeline (800 273-8255; suicidepreventionlifeline.org) and crisis text (text "Got5" to 741741; crisistextline.org) information.
- Have Emergency Room listed as last resort. Help client determine what current procedures for emergency room admission are.

Social Contact Adaptations

- Make sure contact social contact information on steps 3-5 is virtual rather than in person unless they are currently living with the person.
 - "Contact information" can include telephone numbers, video chat, social media, game consoles, internet forums, etc.
- Virtual contact may "feel" different or mean different things to your client.
 - Discuss types of remote contact that best suit your client's emotional needs.
 - For example, some prefer phone calls or texts for disclosure of distress but video chats for distraction.

Reducing Access to Means

- This step is particularly important due to possible changes in the person's living environment and preparations they have made to stay inside and stock up on OTC and prescription medicines.
- Discuss increased access to lethal means (particularly stockpiles of Tylenol or other medications), how to reduce access and if there is someone with whom the client is living who can help secure lethal means.
- Ensure firearms, if present, are stored safely or removed.

Optional Adaptation to Safety Planning

- If there is time, encourage and collaborate with client to develop a plan to maintain stability and build mental reserves during this time:
 - Develop a daily plan and follow it.
 - Keep a regular schedule sleep, eat, exercise.
 - Go outdoors at least once daily in a safe manner.
 - Encourage acceptance of the range of feelings.
 - Build mastery, identify and encourage pleasurable activities.

Check-ins and Ongoing Contact (1/2)

- Conduct a suicide screen at all contacts for those at elevated risk.
 - Use a standardized screen such as the C-SSRS. Screening takes <2 minutes and should be done in conversational manner.
- Review any changes in risk or protective factors
 - Changes in physical health in the individual or a loved one
 - New access to lethal means
 - Interpersonal conflict in close quarters
 - Social isolation and feelings of loneliness
 - Mistrust of the intentions of others

Check-ins and Ongoing Contact (2/2)

- Review and update the safety plan as needed. Check in about whether the safety plan has been used.
- Plan the next contact. Schedule contact while speaking with client.
- Determine when contact should be based on acuity of the risk.
- Check in with daily plan to build reserves and maintain stability.

Documentation and Supervision/Support for Clinician

- Document all interactions and your clinical thinking/rationale.
- Consult with supervisors and peers on challenging clinical decisions and document the consultations. This could include peer consultation groups.
 - Document consultations.
- During this time when many clinicians are working remotely, it is important to attend to clinician isolation and mental health.

Support for the Clinician

- Working with suicidal clients creates additional burden for clinicians in a time of great stress.
- Clinician self-care activities are crucial.
- Arrange periods of coverage, if possible. Allowing for time off is crucial.
- Informing suicidal clients in advance of when time away will occur and making alternate provisions enhances care and safety.
- Clients typically respond positively and respectfully when clinicians explain that they will be unavailable for a period of time.

Resources

- Barbara Stanley's email for further information: bhs2@cumc.Columbia.edu
- www.suicidesafetyplan.com
- **References:**
 - Stanley, B., Brown, G. K., Brenner, L. A., Galfalvy, H. C., Currier, G.W., Knox, K. L., Chaudhury, S. R., Bush, ٠ A.L., Green, K. L. (2018). Comparison of the Safety Planning Intervention with Follow-up vs usual Care of Suicidal Patients Treated in the Emergency Department. JAMA Psychiatry. doi:10.1001/jamapsychiatry.2018.1776. PMID: 29998307
 - Stanley, B., & Brown, G. K. (2012). Safety Planning Intervention: A Brief Intervention to Mitigate Suicide ٠ Risk. Cognitive and Behavioral Practice, 19(2), 256-264. doi:10.1016/j.cbpra.2011.01.001
 - Stewart, K.L., Darling, E.V., Yen S., Stanley, B., Brown, G.K., Weinstock, L.M. (2018). Dissemination of the ٠ Safety Planning Intervention (SPI) to University Counseling Center Clinicians to Reduce Suicide Risk among College Students. Arch Suicide Res. doi:1080/13811118.2018.1531797




Center for Practice Innovations at Columbia Psychiatry New York State Psychiatric Institute Building best practices with you.





Audience:

Using the chat box, please share one key takeaway from Barbara's presentation.









Presenter: Dr. David Jobes



David Jobes, PhD, ABPP

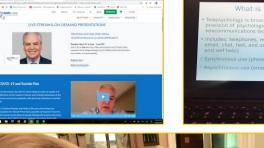
Professor of Psychology; Director, Suicide Prevention Laboratory; Associate Director of Clinical Training, The Catholic University of America


Disclosures

- CAMS-related treatment research supported by two NIMH grants and one AFSP grant
- Book royalties (APA Press and Guilford Press)
- Founder/Partner, CAMS-care, LLC (professional training and consultation)
- The views expressed in this presentation are those of the presenter and do not necessarily reflect the official policy of the Department of Defense, the Department of the Army, the US Army Medical Department, Veteran's Affairs, or the United States Government.

COVID-19 (SARS-CoV-2): Telepsychology use of CAMS







Protocol for Using CAMS within Telepsychology









During a two weeks in mid-March we presented to over 600+ providers from at least five countries on four <u>free</u> Zoom presentations—1100+ free downloads...

The Collaborative Assessment and Management of Suicidality (CAMS)

SECOND EDITION

The CAMS Framework

MANAGING SUICIDAL RISK

A Collaborative Approach

David A. Jobes



The Collaborative Assessment and Management of Suicidality (CAMS) identifies and targets <u>Suicide</u> as the primary focus of assessment and intervention...



CAMS assessment uses the Suicide Status Form (SSF) as a means of deconstructing the "functional" utility of suicidaity; CAMS as an intervention emphasizes a problem-focused intensive outpatient approach that is suicide-specific and "co-authored" with the patient... The four pillars of the CAMS framework:

- 1) Empathy
- 2) Collaboration
- 3) Honesty
- 4) Suicide-focused

Goal: Build a strong therapeutic alliance

that increases patient-motivation; CAMS targets and treats *patientdefined* suicidal "drivers"

	cevin - Dav	id she	es Der 633 The Moort			
Section	e & Patient:					
Rath.	Rate and \$10 out each item associating to how you than costs in order of importance 1 to 1 (1) month	first cape.	nom. In Schoot Importantia			
3	NATERVERGEGER, PAPerlan angula menor any and an energy of the second and the seco					
5	2) & KTE STREEK (per general (soling of long present or considerable) Levense: 1 2 3 4 (2) alligh down Whet I find ness events (ar.) (2 (10) Alligh down					
4	11 K111 AUT 1707 presented approx party for a send to discussing an answer: Low aphone 1 2 3 G/O approximate Tencement is used as an entry Someone. does Somethying untry share they					
%s	ALANT MORTLISSICE (per repetition for helps of on printer screen of a mode) (or hypersony: [2]] 4 5 () () () () () () () () () () () () ()					
1	53 KTE BED HATE you prevail doing which you want for you of events to stay on all expects. Consultance: 1 2 3 4 5 Consultance What have non-show events a CVCOATTING.					
мя.	OFRATEONERALL REPLOF Research Inn sale 1 2 3 4 O through high claim Statistics (will get bland) (will had and					
Horn	Int your masses for wanting in free and your masses REASCHERTOR LIVING	ga admire of	dess" Network 1 2 1 () 1 complete ing to the Then task is unlike all importance 1 to 5. EXAMPLE (CAN DOWN)			
2	my mem	1	people danit get it / they don't			
*	maybe something will	13	nothing is going to change			
1	See now Breaking Bad	4	I don't contri bule to society people would be latter off of I was dead			
-		0	J + J + T + Werman			

	(Clinicken):						
DN See	de légendes	Des	ne Ithink about	it a lot - since 7			
o Pincaonay o Danisan			yer-by				
Wi Site Bio Di Satchie preparation Date							
				the baint - sease rits			
			the fut belt are				
DN HM	es of solelikal het	mion					
 Kagli anengi De Multiple atarapo De N Inpulsivity De 		Des	ile				
			- 6x hanging				
			GF says yes				
	ilizant kon tiomblip petitians termination thipsin petitians probleme d'francisti tango	Desi Desi Desi Desi Desi	nic Skrij (skri) man nic Skrij skreps in Skrij skreps in Skrepjing				
Inties C 0	Balaise):						
Problem	Problem Description		Goals and Objectives	Interventions	Daration		
Problem	Problem			Interventions Stabilizative PhanCompleted	Daration 5 martie		
Problem	Problem Description	in westet	Goals and Objectives	Interventions Seabilizative			
Problem	Problem Description Self-Warm.Pu	na unesiat L	Goals and Objectives Sofrey and Stability	Intervention Schlippere Pro: Corpless Ing. and 949	5 m . da		
Problem 1 1 1 1 1 1 1 1 1 1 1 1 1 1 1 1	Problem Description Self-Inske Reagle david Realite david Realite david Realite david Realite david Realite david	in wester b b b	Gali and Objection Softy and Sobility & Self-Insite Find values to hole Others Self A Instructor Fitters Instructor without ment large of accide to	Internation Sublimities Proceedings II Control Was Control Was Con	5 marta 5 months		
Problem 1 1 1 1 1 1 1 1 1 1 1 1 1 1 1	Problem Descripti Self-Herm Po Salf- Inake People davi Betroops NO Po NO Po	in wester b b b	Cash and Objection Sofry and Sobility & Self-Inate Find vesage to help Others Set A Instreme T-trust method access with the method access with the	Interventions Stabilizative Proc Corporation Construction SA Vac counsiding Phagenetaynamics for COST TBA C1 ?	5 marta 5 months		

Ways he reduce access to let	hil ease:
Conversatio	on with girlfriend about knife
Remove th	e bolt
k	
Things I can do to cope diffe	mently when I am in a saidlife crisis (consider atikis card).
Evercise	
Watch "Br	raking Bad
Write in J	journal
Read Cha	losing to Live"
. Walk to la	ocal Best Buy
5. Life or death energines o People I can call for help or 1 (5)	anturi eanturi <u>995-750-1095</u> 1-900-278-TALU Is decrease my icolation
0	2004n
Attending trastment as sche	edided:
Potential Burter:	Solutions (will by)
•NA	
1	

MENTAL STATUS EXAM- AURTRESS DEGREE TO	Confe appropriate lacesa):
Okasitya tu	
MODE AUTOCI: THOUGHT CONTINUES.	ANT ADDRESS OF A CONTRACT OF A
Tennost context.	CONTRACTOR DELETER DATA DE LE DESTRUCTIONE DE LE
American	NUMBER CONSUL
Second a	CONTRACTOR NAMES ADDRESS DOCUMENT
Milacent	(Sectored)
Roarty themes	955 C
NITER & BRANDER COM	1000 DOM
PATIENT'S OVERALL SUI	CIDE H15K, LEYEL (check one and explainly
D LOW (WTL/RFL)	Explanation:
 MODERATE (AMI) HIGH (WTINRFI) 	Multiple alternal history high SSF core assessment ratings long history of several idention - but milling to try CAMS for Smooths
Notes himself. I But he is vertical	sec of a shife male, who is Unexplayed, and Living of her memory house. Use is isolated "progeton and is to be a construction of the shift of the shift of high shift of the shift of the shift of the high risks, but beload on shift of the shift of the Thurs. There managed on an of patiest basis. "Thurs." There is the body and is not the shift of the Ulse

First session of CAMS—SSF Assessment, Stabilization Planning, Driver-Focused Treatment Planning, and HIPAA Documentation

	Patients				Soction C (Clinician Post-Sension Evaluation):
East-rach tiers	animaling in how you find	right new			MENTAL STATUS EXAM-loads appropriate inervit
TORATE PE	VOICEOORAL PUN ON	n angalit, or talarty is poor ou Lore pairs 1–1	nd ang arawan ang pipuncul polici 2 🕢 1 dilagta pada		Алятия Сатер оного штанов точкал Окаписта Собски жел население обращите Собски и села на население обращите полнате собски собски собски собски
SRAFEST	1235 (year prend) heling	(heing pressured in sourcelable Law shress 1 1	3 () 1 Materia		AMELY MANY MANY CONTRACTOR AND
1/3.811 AGENCEN (reaction) repress fields that you work to obtaining aggivening on a spectrum to be aphysical or 1, 1, 2, (2) 5 (Big Supports)				Autophilipertein (CEE) seconde recorde Backgrounderte Backgrounder	
4/6 KATE HOPELZEENESS (non-capacitation for things will are go have no more when you dot Low hepdresson: 1 1 2 3 4 (a) dight hepdresson				Searce Children and anend investment because	
SIRATE SE	LF RRTE (our priorie) for	ing of distance processing being	ne alf enten having as alf require 3 Galo High att have	9	Nancor Collin With Colling
SUBATE ON	TRALL SIN OF	Extremely log state: 1, 1	3 a.O. thermath had not		Within
10.000		(will pay hill with)	roll tail off		BAGNOTIC IMPERSION/DIAGNOSI - DIMACD DAGNOSIS:
Problem	Problem	Cancellos III Hospitalization II Geath and Objectives	Ratiand-Other	Deration	DATENT SCHEMALL RUEDE BIK LEVIL sheet on ad repart O MILD (WILDER) Exploration P MORERAY CAME. Contraces to hear high SSF co-
	Description		SubStration	-	Q HIGH WTONED . ASSESSMENT ratings is man
10	Sof-Hern Pointiel	Sefery and Stahility	Plan (Johand 🗹	Il seri-	Success Theory in and beeings
2	Self-hate	↓ self hatred ↑ campassion	Charsing to Live Chapter 1 Psychodynamic 4 CBT	II Sessers	Schus, S2, para all informe mode, unterelowed. Two, with their instructional houses, of adhesis, shak the morpholic to and discussed inotices, of adhesis, shak control bottos. Schl hade is an periodic driver of buckde, for lying historic treathysed alon. To inotes, Schl hade, include for instruct. Discussed Resonand Adhesistan, for guide SCh.
8	People doit get me	t trust t support	Ptherney Behovioral Activation	1) 555644	History Unserlied Balanciand Achiel an far god sell. New Appointer Education Thraps. Transmittenety Underlided,
	11-		paul		Classica Signar Date
Ray					

Rate such new according to how yo	first right new
D-BATE PSYCHELOCICAL PN	Websert, any subsets or reducty in your saind, and unsets, and physical path().
	Longains 1 2 () 4 5 High-point
2-RATE STRESS (now proved for	date of heire preserved or normalization)
	Leveren 1 () 1 4 5 High-sizes
B-BATE ACITATION (convioud)	repercy for buy flat you hand to take action, and includes, and announced
	Los syllation: 1 (1) 3 4 5 High syllation
 KATE HOPELASINESS (sour) 	periation that they will set go believe to make over you do) Low investormer: 1 2 (3 + 5) High implement
NAMES AND DESCRIPTION OF	String of defining second having as advected and
	Location 10111 Beerland
PRATE OVERALL PROP OF	
BURDER.	Extremely low risk: 1 (2) 3 4 5 Extremely high risk (will may hill will) realitable and
specific or possible. Surgising	named his comparisolarly solphil in you? If so place devote these 1 in 9 - Overlaneness of The patterny instight
Connecting the det Nation packaged for you Call in a crisis	n 9 - Ownering of the pattern; insight:
perfect points. Session Connecting the dat What have you bened toon you Call in a Crisis Section B (Clinician)	n 9 - awainenens of the pottern's installet chool our the collibrity on it yn bezen oddd in the Sann? I gel-The poreche
connecting the det Connecting the det Matter on lared too ye Call in a crisis; Sector B (Chicker) Balancectin sector of the	n A - Aurolaeness of The pattern, intsight choid and the output you beam reliable in the fame? S get The parate herbackets <u>-</u> Ym Nod the context CMMS mekers
convections Seessie Convections The dath Wat have you berned two you Call in a Gritist Sector B (Clokins): Their amount meeting of the Sector B (Clokins): Their amount meeting of the Sector B (Clokins): Contractions of a sector by Di- Contractions of the Sector B (Contractions):	n n - Gurdelenges of The pattern's (1958) -door on the novicial by you became existed in the Second S Gel-The paratele Instantiality <u>'</u> You <u>Novician</u> Sould no continue CANS instang formation and control of state C, topon sect, we match the matching
specific republic Serging The dash Converted transformer and Call in a Grissing Serging (Chickan): This association of new and diversity serging contact on pro- metal services of the me- diated services of the me- diated services of the me- diated services of the me- Construction of the me- diated services of the me- diated services of the me- metal services of the me- sage of the me- sage of the me- sage of the me- metal services of the me- sage of the me- sage of the me- sage of the me- metal services of the me- sage of the me- sage of the me- metal services of the me- sage of the me- metal services of the me- sage of the me- metal services of the me- sage of the me- sage of the me- metal services of the me- metal services of the me- sage of the me- tal services of the me- sage of the me- sage of the me- tal services of the me- sage of the me- tal services of the me- sage of the me- tal services of the me- sage of the me- tal services of the me- tal ser	0 0 - available cases in $(2^{-1})^{-1}$ (and $2^{-1})^{-1}$
sportie openhile. See sport Courter et human and the dash Wat have pay here of how you Could in a Grithmy Section B (Chickan). This Lanceston section with a first met officiently accepted on the "Continues counter pay 	6.1 - subscreaments of their gradiency. Intropped control were benefitied on the bases adult in the bases? If get they provide International sectors and a subscreament of the subscreament formation and a subscreament of a subscreament. Cold manipul formation and a subscreament of a subscreament of the subscreament formation and a subscreament of the subscreament formation and the subscreament for the subscreament formation and the subscreament for the subscreament for the subscreament for the subscreament for the subscreament for the subscreament for the subscreament for the subscreament for the subscreament for the subscreament for the subscreament for the subscreament for the subscreament
sentis a positis Sensis. Sensis france data Conventering france data Nata ken yan karanet from yang Califi in a Gridshar. Takina menutin menina of men "horinean of uncellarly, if he and additionary sensitis. Construction of uncellarly sensitis. Construction of uncellarly sensitis. Construction of uncellarly sensitis. Construction of the construction of the construction of the construction of the construction of the construc- position of the construction.	6.1 - subscreaments of their gradiency. Intropped control were benefitied on the bases adult in the bases? If get they provide International sectors and a subscreament of the subscreament formation and a subscreament of a subscreament. Cold manipul formation and a subscreament of a subscreament of the subscreament formation and a subscreament of the subscreament formation and the subscreament for the subscreament formation and the subscreament for the subscreament for the subscreament for the subscreament for the subscreament for the subscreament for the subscreament for the subscreament for the subscreament for the subscreament for the subscreament for the subscreament for the subscreament
sportie openhile. See sport Courter et human and the dash Wat have pay here of how you Could in a Grithmy Section B (Chickan). This Lanceston section with a first met officiently accepted on the "Continues counter pay 	6.1 - subscreaments of their gradiency. Intropped control were benefitied on the bases adult in the bases? If get they provide International sectors and a subscreament of the subscreament formation and a subscreament of a subscreament. Cold manipul formation and a subscreament of a subscreament of the subscreament formation and a subscreament of the subscreament formation and the subscreament for the subscreament formation and the subscreament for the subscreament for the subscreament for the subscreament for the subscreament for the subscreament for the subscreament for the subscreament for the subscreament for the subscreament for the subscreament for the subscreament for the subscreament
sentis a positis Sensis. Sensis france data Conventering france data Nata ken yan karanet from yang Califi in a Gridshar. Takina menutin menina of men "horinean of uncellarly, if he and additionary sensitis. Construction of uncellarly sensitis. Construction of uncellarly sensitis. Construction of uncellarly sensitis. Construction of the construction of the construction of the construction of the construction of the construc- position of the construction.	6.1 - subscreaments of their gradiency. Intropped control were benefitied on the bases adult in the bases? If get they provide International sectors and a subscreament of the subscreament formation and a subscreament of a subscreament. Cold manipul formation and a subscreament of a subscreament of the subscreament formation and a subscreament of the subscreament formation and the subscreament for the subscreament formation and the subscreament for the subscreament for the subscreament for the subscreament for the subscreament for the subscreament for the subscreament for the subscreament for the subscreament for the subscreament for the subscreament for the subscreament for the subscreament

 Image: Constructions Products

 Image: Constructions Products</






CAMS Tracking/Update Sessions

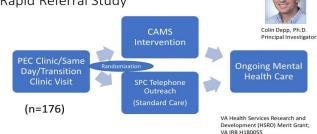
CAMS Outcome/Disposition Session

Published Randomized Controlled Trials of CAMS

Principal	Setting &	Design &	Sample	Publications
Investigator	Population	Method	Size	
Comtois (Jobes)	Harborview/Seattle CMH outpatients	CAMS vs. TAU Next day appts.	32	2011 Published article
Andreasson (Nordentoft)	Copenhagen Denmark CMH outpatients	DBT vs. CAMS Superiority Trial	108	2016 Published article
Jobes	Ft. Stewart, GA	CAMS vs. E-CAU	148	2017 & 2018
(Comtois)	U.S. Army Soldiers	Outpatient Clinic		Published articles
Ryberg (Fosse)	Oslo Norway Outpatients/Inpatients	CAMS vs. TAU	78	2019a & 2019b Published articles
Pistorello	Univ. of Nevada—Reno	SMART Design	62	2017 & in press
(Jobes)	College students	CAMS vs. TAU		Published articles

Ongoing CAMS Randomized Controlled Trials





Collaborative Assessment and Management of Suicidality (CAMS) compared to Enhanced Treatment as Usual (E-TAU) for suicidal patients in an inpatient setting: Study protocol for a randomized controlled trial

Miriam Santel, Martin Driessen, Frank Neuner, Michaela Berg, Kristina Hennig-Fast, David A. Jobes, Thomas Beblo

Miniam Gantel@uni-bielefeld.de (corresponding author): Clinic of Psychiatry und Psychotherapy, Ev. Hospital Bethel, Bielefeld, Germany

Martin Driessen@evkb.de; Clinic of Psychiatry und Psychotherapy, Ev. Hospital Bethel, Bielefeld, Germany

Erank Neuner@uni-bielsfeld.de: Department of Clinical Psychology and Psychotherapy, Bielefeld University, Bielefeld, Germany

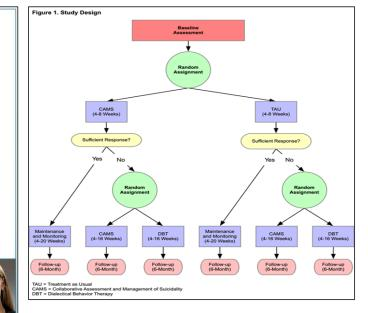
Michaela Berg/Bevkb.de: Clinic of Psychiatry und Psychotherapy, Ev. Hospital Bethel, Bielefeld, Germany

Kristina Henniq-Fast@evkb.de: Clinic of Psychiatry and Psychotherapy, Ev. Hospital Bethel, Bielefeld, Germany

Interest Provided and Provided America, Washington DC, USA

Thomas BebioRev4b.de: Clinic of Psychiatry und Psychotherapy, Ev. Hospital Bethel, Bielefeld, Germany

Keywords Randomized Controlled Trial: Suicidality, Suicidal Patients, Treatment, CAMS, Collaborative Approach, suicide prevention.



The CAMPUS Study:

NIMH-funded (\$11M) multisite SMART of n=700 suicidal college students at four universities (University of Oregon, University of Nevada-Reno, Duke University, and Rutgers University).



What is Telepsychology?

- Telepsychology is broadly defined and includes the provision of psychological services using the full range of telecommunications technologies of different types
- Includes: telephones, mobile devices, videoconferencing, email, chat, text, and use of the internet (blogs, websites, and self-help)
- Synchronous use (phone or videoconference)
- Asynchronous use (email, online bulletin boards)

APA Telepsychology Guidelines

- Competence
- Standard of care in delivery of telepsychological services
- Informed consent
- Confidentiality of data and information
- Security and transmission of data and information
- Disposal of data and information and technologies
- Testing and assessment
- Interjurisdictional practice

Telepsychology Resources from APA

AMERICAN PSYCHOLOGICAL ASSOCIATION Services, Inc.

OFFICE & TECHNOLOGY CHECKLIST FOR TELEPSYCHOLOGICAL SERVICES

Screen your patient(s) to determine whether video-conferencing services are appropriate for them.

- Consider patient's clinical & cognitive status can the patient effectively participate?
- Does the patient have technology resources for a video-conference e.g. webcam or smartphone?
- Consider patient's comfort in using technology can they login and effectively use the technology?
- Does the patient have physical space for a private telepsychology session?
- Is parent/guardian permission required? If so, obtain it.
- Consider patient safety (e.g., suicidality) and health concerns (e.g. viral risk; mobility; immune function), community risk, and psychologist health when deciding to do tele-sessions instead of in-person.

Technology:

- Is your technology platform consistent with HIPAA-compliant practices?
- Do you have a Business Associate Agreement (BAA) for that technology vendor?
- Do you and the patient have adequate internet connectivity for video-conferencing?
- Did you discuss with the patient how to login and use the technology?
- Are you using a password-protected, secure internet connection, not public or unsecured WiFi? What about your patient? (If not, it increases the risk of being hacked.).
- Did you check that your anti-virus/malware is up-to-date to prevent being hacked? What about your patient?

Office Set-up:

- Is the location private? Is it reasonably quiet?
- □ Make sure the room is well lit. Example: a window in front of you might cast a shadow or create low visibility.
- To improve eye contact, position your camera so that it's easy to look at the camera and the patient on screen.
- Consider removing personal items or distractions in the background.
- Check the picture and audio quality. Can you see and hear each other? Make sure nobody is muted.
- As much as possible, both people should maintain good eye contact and speak clearly.

Pre-session:

- Psychologist should be competent to deliver tele-health services. Consider taking the <u>"Telepsychology Best Practice 101"</u> online CE course. Review APA's <u>Telepsychology Practice Guidelines</u>.
- Discuss the potential risks/benefits of telehealth sessions with the patient(s).
- Get a signed informed consent from your patient(s) or patient's legal representative. If the psychologist or patient is quarantined, informed consent must be signed electronically; consider <u>DocHub</u> or <u>DocuSign</u>.
- Do you have a back-up plan in case of technical difficulties? In case of a crisis situation? What contact information do you have? Do you know the local resources (e.g. ER) where the patient is?
- Did you discuss how this session will be billed? Will the patient be billed if late/no-show?
- □ In the case of minors, determine where the adult will be at that location.

Beginning of virtual session:

- Verify the patient's identity, if needed.
- Confirm patient's location and a phone number where the patient can be reached.
- Review importance of privacy at your location and patient's location.
- All individuals present for the virtual visit must be within view of the camera so the psychologist is aware of who is participating.
- Confirm that nobody will record the session without permission.
- Turn off all apps and notifications on your computer or smartphone. Ask patient to do the same.
- Conduct the session mostly like you would an in-person session. Be yourself.

INFORMED CONSENT CHECKLIST FOR TELEPSYCHOLOGICAL SERVICES

Prior to starting video-conferencing services, we discussed and agreed to the following:

- There are potential benefits and risks of video-conferencing (e.g. limits to patient confidentiality) that differ from in-person sessions.
- Confidentiality still applies for telepsychology services, and nobody will record the session without the permission from the others person(s).
- We agree to use the video-conferencing platform selected for our virtual sessions, and the psychologist will explain how to use it.
- You need to use a webcam or smartphone during the session.
- It is important to be in a quiet, private space that is free of distractions (including cell
 phone or other devices) during the session.
- · It is important to use a secure internet connection rather than public/free Wi-Fi.
- It is important to be on time. If you need to cancel or change your tele-appointment, you must notify the psychologist in advance by phone or email.
- We need a back-up plan (e.g., phone number where you can be reached) to restart the session or to reschedule it, in the event of technical problems.
- We need a safety plan that includes at least one emergency contact and the closest ER to your location, in the event of a crisis situation.
- If you are not an adult, we need the permission of your parent or legal guardian (and their contact information) for you to participate in telepsychology sessions.
- You should confirm with your insurance company that the video sessions will be reimbursed; if they are not reimbursed, you are responsible for full payment.
- As your psychologist, I may determine that due to certain circumstances, telepsychology is no longer appropriate and that we should resume our sessions in-person.

Psychologist Name / Signature:

Patient Name:

Signature of Patient/Patient's Legal Representative:

Date:

Protocol for Using CAMS within Telepsychology

CAMS-care

Preventing suicide

CAMS-care, LLC Protocol for Using the CAMS Framework within Telepsychology

Overview

The Collaborative Assessment and Management of Suicidality (CAMS) has been successfully administered using telepsychology in a variety of settings (Jobes, 2016). For example, the U.S. Army has successfully used a telepsychology version of CAMS within the Warior Resiliency Program in San Antonio Texas for suicidal Soldiers in geographically remote locations for the past several years (Waltman, Landry, Pujol, & Moore, 2019). The exploratory use of CAMS via telepsychology in rural and frontier regions of the intermountain West of the United States is also now underway. The use of telepsychology and CAMS in forensic (prison) settings is also being explored. Finally, it is important to note the telepsychology use of CAMS is now being done with an on-going randomized controlled trial (RCT) at the San Diego Veterans Affairs Medical Centre with suicidal veterans.

Basically, the common denominator for using CAMS within a telepsychology modality requires the *parallel* use of the Suicide Status Form (SSF). The SSF functions as the CAMS roadmap of the framework for assessment of suicidal risk, stabilization planning, suicide-focused treatment planning, the interim tracking of suicidal risk, to clinical outcomes and dispositions. To this end, it is critical that both the patient and clinician have access to copes of the SSF4 which they can then refer to as they engage in CAMS-guided assessment, the on-going treatment of patientdefined 'drivers'' (those issues' problems that compel patients to consider suicide), and on-going treatment planning until outcome/dispositions phase of CAMS-guided care is realized.

What we have seen in current uses of telepsychology and CAMS is that patients have the opportunity to check the clinician's completion of the SSF as accurate reflecting both the correct assessment and treatment information that the patient experiences. In this regard, the clinician's accurate completion of the SSF can be a clarifying and even validating experience for the suicidal patient. Thus, it is crucial for a suicidal CAMS patient to have access to the appropriate hardcopy of the CAMS SSF-4 prior to each CAMS session. At some point in the future, the e-SSF that has been developed with the help of Microsoft engineers will be commercially available to supplement the CAMS stelepsychology experience. But for now, we will rely on mutual access to the hard copy version of the SSF-4 and will then use it in parallel willin telepsychology.

Informed consent to engage in telepsychology is crucial. Particular considerations informed consent considerations are jurisdictionally defined by boards of mental health disciplines. There are also complex issues as to what to do remotely for a patient in imminent danger, discussion of this prospect may need to be included as part of informed consent (e.g., that 911 may need to be contacted for an emergency rescue if that is warranted to assure a patient's safety). What follows are general guidelines for using CAMS within telepsychology across each phase of the CAMS therapeutic framework, including: (a) the CAMS initial session, (b) the CAMS tracking/updateinterim sessions of care, and (c) the CAMS outcome/disposition final session when the full range of clinical outcomes are realized and documented by the Suicide Status Form.

www.cams-care.com

- CAMS has been successfully used within telepsychology
- Army use of CAMS telepsychology at the Warrior Resiliency Program
- Early use of CAMS telepsychology in Wyoming (rural and frontier)
- Plans to use CAMS telepsychology in prison/forensic settings
- Use of CAMS telepsychology in current San Diego VA RCT
- INFORMED CONSENT!
- Use of SSF in parallel with patient

CAMS Initial Session

CAMS-care

Preventing suicide

I. CAMS Initial Session

A. The CAMS elinician will have a blank SSF-4 Initial Session Form at their location. In turn, the suicidal patient will have access to a hard copy of the SSF-4 at their remote location.

B. When session begins, the CAMS clinician will explain the reasons for using the CAMS framework with the patient noting that the purpose is:

 To gain an understanding of the direct and indirect drivers that are causing the patient to consider ending their life
 To assess what might be the best way to support the patient (ideally outpatient care but acknowledging that hospitalization is sometimes indicated)
 To develop a suicide-focused treatment plan to address the direct and indirect "drivers" that are causing the patient to consider ending their life.

C. The CAMS clinicians may acknowledge that one of the goals within CAMS is to avoid hospitalization if the patient can be supported on an outpatient basis (though occasionally there are times when hospitalization may be the best resource). CAMS clinicians will follow the guidelines within their state and within their organization for standards related to hospitalization as well as their own clinical judgment.

D. CAMS clinicians may wish to refer the attached CAMS "Cheat Sheets" to provide reminders about which forms to use at and the clear goals of each CAMS session.

E. For Section A of the SSF Initial Session, both the patient and the therapist will collaboratively enter the information on the SSF. The patient will be asked to fill-in Section A and let the therapist know that is being written on their forms so the therapist can follow along and fill-in their copy of the SSF. As each section is completed, the therapist should check with the patient by reading back what the therapist has written to ensure accuracy (which can be validating and also builds rapport).

F. For Section B of the SSF Initial Session, the therapist and the patient will switch tasks as the therapist will fill in the Section B while the patient provides responses and will ask the patient to fill in the information on the patient's version of the form while proceeding through the risk factor/warning sign section.

G. For Section C Problem 1: The CAMS Stabilization Plan, the patient will enter information on the patient's version of the CAMS Stabilization Plan and the therapist will enter the same information on the therapist's version of the CAMS Stabilization Plan form. The dyad will then compare their forms to ensure that the information on the therapist's CAMS Stabilization Plan form is consistent and accurate according to the patient's perspective.

2

www.cams-care.com

- Initial session Section A—patient assessment
- Initial session Section B—clinician assessment
- Initial session Section C—CAMS Stabilization Plan and treatment planning for two patient-defined suicidal drivers
- Verify and affirm all patient's responses (validation)
- · Patient's SSF is for their use
- Clinician SSF copy becomes the medical record progress note
- Complete Section D after session

CAMS Tracking /Update Interim Session

CAMS-care

Preventing suicide

H. For Section C Problems 2 and 3 the therapist and patient will explore what "drivers" the treatment should focus on and complete the CAMS Treatment Plan accordingly. Both patient and therapist will enter the information on their respective versions of the forms.

I. The patient and therapist will each sign their respective versions of the SSF, and the therapist's signed version will be scanned into the patient's medical record. The patient will have their own completed version of the SSF and the CAMS Stabilization Plan to refer to as on-going care proceeds.

J. The therapist will complete Section D of the Initial Session SSF after ending the session with the patient and will scan the relevant documents into the patient's medical record as it functions the official medical record progress note.

II. CAMS Tracking Update/Interim Care

A. Both therapist and patient will have a blank copy of the SSF Tracking/Update-Interim Care version of the form at the start of the session.

B. The patient will complete Section A (the SSF Core Assessment) ratings on their form at the start of the session and will dictate their ratings to the therapist so the therapist can enter the information on the therapist's copy of the SSF (including considerations of the overall risk of suicide and whether the patient managed their suicidal thoughts and feelings and remained behaviorally safe over the past week).

C. Once the SSF Core Assessment is completed, the therapist will shift to working on the treatment modalities identified in the first session to target and treat the patientdefined suicidal drivers. They are thus essentially engaging in a standard therapy session with the focus on treating the patient-defined drivers of their suicidality.

D. When there is about 10-15 minutes remining in the interim session, the therapist should shift to checking in about the utility of the CAMS Stabilization Plan (if not done earlier) and then update and complete the CAMS Treatment Plan (Section B). The patient should enter the same information on the patient's version of the SSF; the therapist version of the SSF is always entered into the patient's medical record. Both parties should check with each other to make sure the information on each of their forms is always accurate and identical.

E. The patient and therapist each sign the forms in their possession and copies of the elinician's form are scanned into the patient's medical record. The patient will retain and can refer to their copy of the interim SSF's as treatment proceeds.

- Tracking session; patient completes SSF Core Assessment (Section A)
- Tracking session; treat patient-defined suicidal drivers
- Tracking session; update CAMS Stabilization Plan and driver-focused treatment plan (Section B)
- Verify and affirm all patient's responses (validation)
- Patient's SSF is for their use
- Clinician SSF copy serves as the medical record progress note
- Complete Section C after session

Outcome/Disposition Final Session

4

CAMS-care

Preventing suicide

F. The therapist will complete Section C after the session ends and scan that along with other interim versions of the SSF (this page is not provided to the patient).

III. CAMS Outcome/Disposition Final Session

A. Resolution of CAMS occurs when the patient has had three sessions in a row of SSF Overall Risk ratings of <3, and they have managed their suicidal thoughts and feelings, and have not engaged in any suicidal behaviors.

B. If the patient meets these criteria for a third session, the therapist and patient should use the CAMS Outcome/Disposition final session version of the SSF-4.

C. At the start of the final session, the patient should complete the SSF Core Assessment (Section A) and dictate their ratings to the therapist so the therapist can enter that information on the therapist's version of the SSF Outcome/Disposition document.

D. The patient should complete the questions on the lower portion of the SSF Outcome/Disposition form (Section A) and provide that information to the therapist so the therapsist can enter that information on to their form.

E. The therapist should note the clinical disposition and provide that information to the patient so the patient can enter it onto their form (Section B).

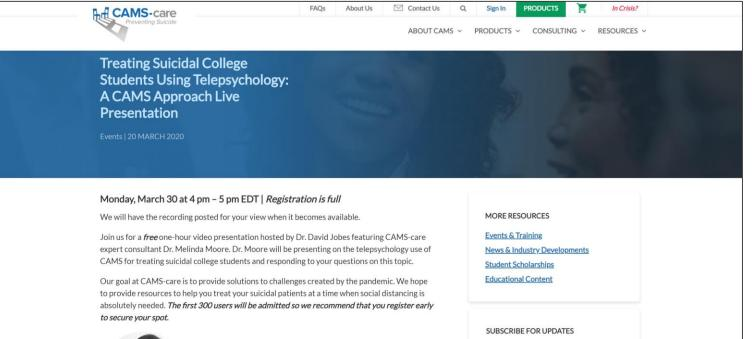
F. The patient and the therapist should each sign their respective forms.

G. Copies of the clinician's final CAMS session form should be scanned into the patient's medical record; the patient retains their own copy of the final session form.

H. The therapist completes Section C after the final session and enters that to the patient's medical record.

- Patient completes SSF Core Assessment (Section A)
- Clinician completes outcome and disposition (Section B)
- Verify and affirm patient's assessment responses and their understanding of their treatment outcome and disposition
- Patient's SSF is for their use
- Clinician SSF copy serves as the medical record progress note
- Complete Section D after session
- Conclude the use of CAMS

Case example of shifting to telehealth





About Melinda Moore Ph.D.

Dr. Melinda Moore is a Licensed Clinical Psychologist and Associate Professor in the Department of Psychology at Eastern Kentucky University. She serves on the board of the American Association of Suicidology as the chair of the Clinical Division and is the co-lead of the National Action Alliance's Faith Communities Task Force. Dr.



everytime a new article is posted here.

What CAMS Clinicians Say

- Doxy.me is much clearer than Zoom
- Can see those non-verbal cues and facial expressions
- "It is still difficult to read nonverbal cues at times, which leads to people talking over each other"
- "Client prefers this . . . She feels exposed in the clinic"
- "She can sit with her dog."
- "College age and teenage clients use tech so often"
- However, one clinician who has 65 year old client:
- "Wasn't certain if technology was going to work with her," but she is "really excited about it"

Challenges for Client

- Needs to be in private, quiet room
- Technical issues audio issues; not use speakers, but headphones
- Internet connectivity important to discuss upfront
- Clients must sometimes use relatives' computers
- Nosy parents or siblings:
- SSFs screen shared, but not sent in advance or physically present
- Completed SSF scanned in and sent to client later
- White noise played on downloadable app on a phone placed by the door (e.g., Calm's nature sounds) or towel under door

Clinic Set-Up Challenges

- Space private rooms
- Hardware computers, dedicated phone lines, etc.
- Initial Doxy.me account = \$500/year, but had to negotiate unique Business Associate Agreement (BAA), because university couldn't accept standard indemnification clause
- EKU had to use own legal counsel to write contract
- Emergency additional Doxy.me accounts = \$1,000/year for 4 additional account added (50% discount)
- Insurance coverage considerations
- Interjurisdictional considerations

Next Steps for CAMS and Telehealth


- Continue to publish RCT data; a new meta-analysis of CAMS trials is now being undertaken by Dr. Chris DeCou at the University of Washington.
- Study mediators and mechanisms what makes CAMS effective
- Significantly expand the use telehealth CAMS in the on-going San Diego VA RCT
 - Modify CAMS training to provide even more on-line training (e.g., Zoom-based role-playing)
 - Study the impact of Zoom-based training vs. live training

Next Steps for CAMS and Telehealth

- Promote additional resources and guidance on the training website
- Publish papers about the pandemic response and telehealth use of CAMS
- Continue to develop the e-SSF (developed with Microsoft Office group) for broad clinical use
- Write 3rd edition of Managing Suicidal Risk: A Collaborative Approach (2021-2022)



Thank You!



Find us online at: WWW.CAMS-CARE.COM



Audience:

Using the chat box, please share one key takeaway from David's presentation.









Presenter: Dr. Ursula Whiteside



Ursula Whiteside, PhD

CEO, NowMattersNow.org Clinical Faculty, University of Washington





Do No Harm

Brief Survey: Personal Experiences with Suicide

bit.ly/SuicideExp Or surveymonkey.com/r/SuiExp

ZEROSuicide In health and behavioral health care

Recommended Standard Care for People with Suicide Risk MAKING HEALTH CAP Bathway Care Pathway

ACTION SUICIDE PREVENTION

Two Themes

1. Service Providers feel powerless

2. Patients find simple things helpful

DBT Self Help

What is DBT?

B DBT Skills (defined)

Connecting Skills

DBT Lessons

BBT Video Text

Everyday DBT

Instant Mindfulness

Instant Access DBT

About this Website

This website is a service for people who are seeking information about DBT (Dialectical Behavior Therapy).

DBT Self Help

This site was written primarily by PEOPLE WHO HAVE BEEN THROUGH DBT, not DBT professionals. For this reason, consider the source of any given document. We cannot give advice, but we can talk about our experiences on our DBT journey. In this regard, I hope we can help one another.

11/11/19 Important Update

Dear Site Visitors,

Life Skills For Emotional Health

Eighteen years have passed sinc It?s almost like giving birth to a adulthood. I have loved this webs

When I began in 2001, there was on the internet for DBT graduat available for families and profess

Links

DBT SKILLS

DBT Skills with support works!

Linehan, M. M., et al. (2015). *Dialectical behavior therapy for high suicide risk in individuals with borderline personality disorder: a randomized clinical trial and component analysis.* JAMA Psychiatry, 72(5), 475-482.



This paper is in the following e-collection/theme issue:

SWeb-based and Mobile Health Interventions Behavior Change Depression and Mood Disorders; Suicide Prevention



Development and Evaluation of a Web-Based Resource for Suicidal Thoughts: NowMattersNow.org

Ursula Whiteside^{1,2}, MS, PhD (D); Julie Richards^{3,4}, MPH (D); David Huh^{2,5}, PhD (D); Rianna Hidalgo^{1,6}, BA (D); Rebecca Nordhauser¹, MS (D); Albert J Wong¹, BS (D); Xiaoshan Zhang¹, MS (D); David D Luxton^{1,2}, PhD (D); Michael Ellsworth⁷, BA (D); DeQuincy Lezine^{1,8}, PhD (D)

- ¹NowMattersNow.org, Seattle, WA, United States
- ²School of Social Work, University of Washington, Seattle, WA, United States
- ³Kaiser Permanente Washington Health Research Institute, Seattle, WA, United States
- ⁴Department of Health Services, University of Washington, Seattle, WA, United States
- ⁵Department of Psychiatry and Behavioral Sciences, University of Washington, Seattle, WA, United States

Please cite a: Whiteside U, Nordhauser F Ellsworth M, Development Resource for NowMatterst J Med Interne DOI: 10.2196, PMID: 31045 PMCID: 6521

Copy Cital

🖻 Export N

END for: Endi BibTeX for: B RIS for: RefM Add this artic Add this artic

📥 Downloa

NowMattersNow.org Data

One-Third of Visitors Reporting Suicidal Thoughts Reported Less Intense Suicidal Thoughts In Under 10 minutes

NowMattersNow.org Data

Website visits are associated with decreased intensity of suicidal thoughts (and negative emotions). This includes people whose rated their thoughts as "completely overwhelming" Everyone, as well as these groups: middle age men, 12 to 18, 12-24, Suicide **Attempt Survivors**

Phone and Video Work

- PHQ9 and GAD7, administer first and reference throughout
- Check about smartphone and internet access
- Ask them to get a pen and paper
- Regularly check in to see that they are still with you
- Accessibility to materials before and after to reinforce concepts
- Follow-up after teaching skills

Virtual Techniques

Reinforce Learning or Confirm Use of Skills

- Ask to describe back to you or to teach someone
- Summarize again at the end of the call
- Send summary, review at beginning of next call
- Ask them to
 - record some or part of the call on their phone
 - complete a worksheet, review the worksheet
 - take a photo of the notes they took
 - watch a video with you ("what stood out to you?")

Role Play - Sarah

Linking to Cold-Water Skill

Cold Water

Skill for being "On Fire" Emotionally

Being "On Fire" Emotionally

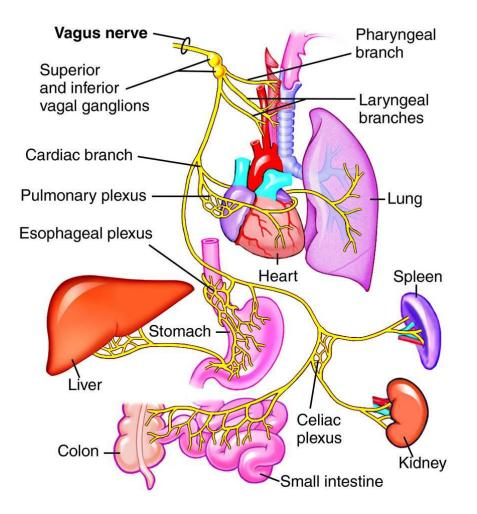
Do you know what to do in an emotional emergency? How do you survive a full on crisis?

Being "On Fire" Emotionally

The Cold-Water skill is what to use when tolerating painful events, urges, and emotions when you cannot make things better right away.

Being "On Fire" Emotionally

These skills help <u>REDUCE INTENSE</u> <u>EMOTIONS</u> fast



Important Concepts

- Mammalian Dive Response
- Vagal or Vagus Nerve
- "Cycle the Power"

Cold Water



HELP

Free Training and Resources

FREE TRAINING & RESOURCES ABOUT HOME



wand your patients diary card and worksheets (new!) Use NowMattersNow.org Diary Card (PDF, Word

Practice Assignment (Google Doc) to make

curbing suicid

OREFO

duce suicidal thoughts short

stress model

Stress Model explains why, for some of us, it is harder to manage

gs summary and one story).

the emotional pain of living (Stress Model PDF).

How to Be

- 1. Don't Panic
- 2. Be Present
- 3. Offer Hope





Audience:

Using the chat box, please share one key takeaway from Ursula's presentation.











Q & A









Resources

- SAMHSA's Disaster Distress Helpline
 - Call: 800-985-5990
 - Text/SMS: Text TalkWithUs or Hablanos (for Spanish) to 66746 (subscriptionbased)
 - Full details at: <u>https://www.samhsa.gov/find-help/disaster-distress-helpline</u>
- National Suicide Prevention Lifeline: 800-273-8255
- The Trevor Project
 - TrevorLifeline: 866-488-7386
 - TrevorText: Text **START** to 678678
 - TrevorChat: <u>https://www.thetrevorproject.org/get-help-now/</u>
- Crisis Text Line: Text HOME to 741741
- Providing Suicide Care During COVID-19: <u>http://zerosuicide.edc.org/covid-19</u>



Thank you for joining this webinar.





